OFFICE OF FOREIGN LABOR CERTIFICATION

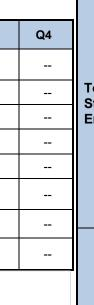
H-2B Temporary Non-Agricultural Program -Selected Statistics, Fiscal Year (FY) 2024 Q1

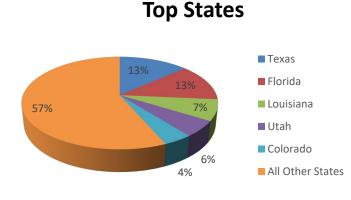
Applications Received¹

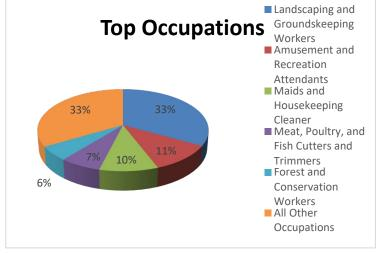
FY 24	Q1 (Oct-Dec)	Q2 (Jan-Mar)	Q3 (Apr-Jun)	Q4 (Jul-Sept)	% Change FY 2023
2,349	2,349				33.9%

³All calculations are aggregated based on the unique FEIN submitted by the employer. Multiple appearances of the same employer name may occur when associated with

A	Applications Processed ²							
	Determinations	FY 24	Q1	Q2	Q3	Q4		
	Total Processed	2,400	2,400					
	- Certified	1,837	1,837					
	- Denied	414	414	1	1	1		
	- Withdrawn	125	125	-		-		
	- Rejected	24	24	1	1	1		
	Positions Requested	50,059	50,059	I	1	1		
	Positions Certified	42,807	42,807					
	Processed Timely ²	46.1%	46.1%					







multiple FEINs.						
Review of Positions Certified FY 2024 (% of total certified FY 2024)						
	Texas	5,767	13.5%			
	Florida	5,546	13.0%			
	Louisiana	3,154	7.4%			
	Utah	2,385	5.6%			
Top 10	Colorado	1,754	4.1%			
States of Employment	Missouri	1,676	3.9%			
	Oregon	1,438	3.4%			
	South Carolina	1,374	3.2%			
	California	1,371	3.2%			
	Arizona	1,299	3.0%			
	Landscaping and Groundskeeping Workers	14,162	33.1%			
	Amusement and Recreation Attendants	4,704	11.0%			
	Maids and Housekeeping Cleaners	4,230	9.9%			
Tam 40	Meat, Poultry, and Fish Cutters and Trimmers	2,982	7.0%			
Top 10 Occupations	Forest and Conservation Workers	2,447	5.7%			
(based on SOC Codes)	Fast Food and Counter Workers	1,954	5.6%			
	Cooks, Restaurant	1,628	3.8%			
	Janitors and Cleaners	1,536	3.6%			
	Tree Trimmers and Pruners	932	2.2%			
	Waiters and Waitresses	833	1.9%			
	ABC Professional Tree Services, Inc.	689	1.6%			
	Rotolo Consultants, Inc.	670	1.6%			
	Yellowstone Landscape – Central, Inc.	575	1.3%			
T 40	Westward Seafood, Inc.	568	1.3%			
Top 10 Employers ³	Waterloo Hospitality, Inc.	559	1.3%			
(based on unique FEINs)	Vail Corporation	516	1.2%			
	Yellowstone Landscape	463	1.1%			
	Ruppert Landscape, LLC	426	1.0%			
	Rubicon Contracting LLC	400	0.9%			
	Yellowstone Club Operations, LLC	386	0.9%			

¹Includes all applications submitted for processing during the reporting period. ²Percent of applications processed no later than 30 days before the start date of need.

