OFFICE OF FOREIGN LABOR CERTIFICATION

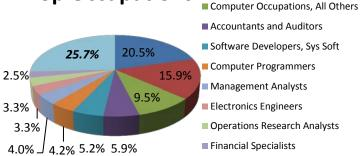
H-1B Temporary Specialty Occupations Labor Condition Program - Selected Statistics, FY 2018 YTD

Applications Received¹

FYTD	Q1	Q2	Q3	Q4	% Change FY 2017
403,214	85,431	317,783		-	-1.0%

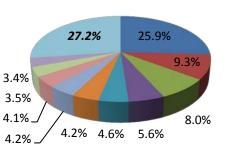
Applications Processed

Determinations	FYTD	Q1	Q2	Q3	Q4
Total Determinations	410,605	94,584	316,021		
- Certified	377,492	82,246	295,246		
- Denied	5,388	1,560	3,828	-	
- Withdrawn	27,725	10,778	16,947		
Positions Requested	860,154	253,065	607,089		
Positions Certified	830,726	244,472	586,254		
Processed Timely	100%	100%	100%		



Top Occupations

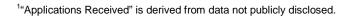
Top States



Accountants and Auditors Software Developers, Sys Soft

Software Developers, Apps Computer Systems Analysts

- Computer Programmers
- Management Analysts
- Electronics Engineers
- Operations Research Analysts
- Financial Specialists
- Remaining Occupations
 - California Texas New York New Jersey Illinois Washington
 - Massachusetts
 - Pennsylvania
 - Georgia
 - Virginia
 - Remaining States



Review of Positions Certified FY 2018 YTD (% of total certified FY 2018 YTD)						
	Software Developers, Applications	170,633	20.5%			
	Computer Systems Analysts	132,481	15.9%			
	Computer Occupations, All Others	79,189	9.5%			
	Accountants and Auditors	48,989	5.9%			
Top 10 Occupations (based on SOC Codes)	Software Developers, System Software	43,223	5.2%			
	Computer Programmers	34,607	4.2%			
	Management Analysts	33,031	4.0%			
	Electronics Engineers, Except Computer	27,624	3.3%			
	Operations Research Analysts	27,008	3.3%			
	Financial Specialists, All Others	20,462	2.5%			
	California	215,325	25.9%			
	Texas	77,075	9.3%			
	New York	66,582	8.0%			
	New Jersey	46,340	5.6%			
Тор 10	Illinois	38,211	4.6%			
States	Washington	35,025	4.2%			
	Massachusetts	34,703	4.2%			
	Pennsylvania	34,322	4.1%			
	Georgia	29,149	3.5%			
	Virginia	28,118	3.4%			
	Ernst and Young	140,766	16.9%			
	Cognizant Technology Solutions, US Corp.	38,205	4.6%			
	Deloitte Consulting, LLP	31,988	3.9%			
	HCL America, Inc.	23,812	2.9%			
Top 10	Apple, Inc.	20,168	2.4%			
Employers	Qualcomm Technologies, Inc.	15,612	1.9%			
	Tata Consultancy Services Limited	15,581	1.9%			
	Amazon Fulfillment Services, Inc.	11,644	1.4%			
	Kforce, Inc.	10,553	1.3%			
	Mphasis Corporation	10,403	1.3%			