Appendix B ETA-671 Apprenticeship Agreement AER Sponsor Manual

Program Registration and Apprenticeship Agreement Office of Apprenticeship

U.S. Department of Labor Employment and Training Administration



| | | | APPRENTI | CE REGI | STRA | TION-SECT | TION II | OM | B No. 1205 | -0223 Expire | s: 01/31/2012 |
|--|-------------------------------------|----------------------------------|-----------------------------|--|---|---|--|---|--|---|-------------------------------|
| Warning: This agreement does not CFR, Part 5 for the employment of t assisted construction projects. Confrom the Office of Apprentices Apprenticeship Agency shown below | he apprei irrent cei hip (OA) | ntice on rtification or th | Federally fir ns must be | anced or obtained | Stand in the Oppo agree | ards incorp e selection tunity Stan ment may b | orated as pa and trainin dards in Title se terminated | rt of this Agree g of the app 29 CFR Part | ement. The rentice in a 30.3, and E e parties, cit | sponsor will neaccordance we executive Orde ing cause(s), v | ot discriminate ith the Equal |
| PART A: TO BE COMPLETED BY | APPREN | TICE. N | IOTE TO SP | ONSOR: | PART | A SHOULE | ONLY BE | FILLED OUT | BY APPRE | NTICE | |
| Name (Last, First, Middle) and Address *Social Security Number (No., Street, City, State, Zip Code, Telephone Number) | | | | | Answer Both A and B (Voluntary) (Definitions on reverse) 4. a. Ethnic Group (Mark one) Hispanic or Latino Not Hispanic or Latino b. Race (Mark one or more) American Indian or Alaska native Asian Black or African American | | | | 5. Veteran Status (Mark one) Non-Veteran Veteran | | |
| | | | | | | | | | 6. Education Level (Mark one) 8th grade or less 9th to 12th grade GED | | |
| 2. Date of Birth (Mo., Day, Yr.) | | l | | | | | waiian or other Greater | | | | |
| | | justment | t Assistance | e) 🗌 No | | Incumben Job Corps | | ☐ Scho | ☐ Adult ol-to-Regist | ered Apprenti | Youth ceship |
| 8. Signature of Apprentice | | | Date | | 9. Sig | nature of P | arent/Guard | lian (if minor) | | Date | |
| PART B: SPONSOR: | | | | | | | | | | | |
| Sponsor Program No. Sponsor Name and Address (No. Str. | eet, City, | County, | State, Zip Co | ode | | rade/Occu greement). | ipation (The | work process | es listed in | the standards | s are part of |
| | | | | | | Occupation redit for Pre | | 12. Term (Hrs., Mos., Y | | Probationary P ., Mos., Yrs.) | Period |
| | | | | | | | , Mos., Yrs.) | | | Begins | premiceship |
| 17a. Related Instruction (Number of Hours Per Year) | 7b. Appre | e Paid | ages for Rela aid | ted Instru | ıction | 17c. Rel | lated Trainin | g Instruction S | Source | | |
| 18. Wages: (Instructions on reverse) | | | | | | | | | | | |
| 18a. Pre-Apprenticeship Hourly Wag | e \$ | _ | Apprentice's | Entry Ho | ourly W | age 18b. \$ | | Journey | worker's Ho | ourly Wage18d | :. \$ |
| Check Box Period | 11 | 2 | 3 | 4 | | 5 | 6 | 7 | 8 | 9 | 10 |
| 18d. Term ☐ Hrs., ☐ Mos., or ☐ Yrs. | | | | | | | | | | | |
| 18e. Wage Rate (Mark one) % ☐ or \$ ☐ | | | | | | | | | | | |
| 19. Signature of Sponsor's Representative(s) Date Signed | | | | 21. Name and Address of Sponsor Designee to Receive Complaints (If applicable) | | | | | | | |
| 20. Signature of Sponsor's Represen | tative(s) | | Date S | igned | | | | | | | |
| PART C: TO BE COMPLETED BY | REGISTR | ATION A | AGENCY | | | | | | | | |
| 22. Registration Agency and Address | | | | 4 | 23. Sig | nature (Re | gistration Ag | ency) | | 24. Date Re | gistered |
| 25. Apprentice Identification Number | (Definition | n on reve | erse): | | | | | | | | |

Item 4.a. Definitions:

Hispanic or Latino. A person of Cuban, Mexican, Puerto Rican, South or Central American, or other Spanish culture or origin, regardless of race. The term, "Spanish origin," can be used in addition to "Hispanic or Latino."

Item 4.b. Definitions:

American Indian or Alaska Native. A person having origins in any of the original peoples of North and South America (including Central America), and who maintains tribal affiliation or community attachment.

Asian. A person having origins in any of the original peoples of the Far East, Southeast Asia, or the Indian subcontinent including, for example, Cambodia, China, India, Japan, Korea, Malaysia, Pakistan, the Philippine Islands, Thailand, and Vietnam.

Black or African American. A person having origins in any of the black racial groups of Africa. Terms such as "Haitian" or "Negro" can be used in addition to "Black or African American."

Native Hawaiian or Other Pacific Islander. A person having origins in any of the original peoples of Hawaii, Guam, Samoa, or other Pacific Islands. White. A person having origins in any of the original peoples of Europe, the Middle East, or North Africa.

Item 7. Instructions:

Indicate any career linkage (definitions follow) or direct entry. Enter "None" if no career linkage or direct entry apply. Enter "Incumbent Worker" if the individual before becoming an apprentice was currently employed full-time by the sponsor or entities participating in the apprenticeship program (Military). Career linkage includes participation in programs that provided employment, training and other services to adults, youth and dislocated workers. Funds for these activities are provided by the U.S. Department of Labor/Employment and Training Administration (U.S. DOL/ETA) to states and local communities.

Adult. Also includes individuals participating in Native American Programs, and/or Migrant and Seasonal Farmworker Programs.

Youth. Includes Youth ages 16-21 years, and other concentrated Youth programs in designated areas.

Dislocated Worker. Includes an individual that has been terminated or laid off and is unlikely to return to the industry or occupation. It also includes a displaced homemaker who has been providing unpaid services to family members in the home, is no longer supported, and is unemployed or underemployed.

Trade Adjustment Assistance. Includes trade-affected workers who have become unemployed as a result of increased imports or shifts in production out of the United States.

Job Corps. Youth ages 16-24 years usually receiving services in a residential setting.

School-to-Registered Apprenticeship. Program designed to allow high school youth ages 16 - 17 to enter a Registered Apprenticeship program and continue after graduation with full credit given for the high school portion.

YouthBuild. Program transferred from the U.S. Department of Housing and Urban Development (HUD) to U.S. DOL/ETA in September 2006. It assists youth ages 16-24 to obtain education and skill training and advance toward post-secondary education and career pathways in construction and other high growth, high demand occupations while building affordable housing in their communities.

HUD/STEP-UP. Developed in conjunction with the U.S. Department of Housing and Urban Development (HUD). The program provides the actual apprenticeship experience and the framework for moving into high-skill Registered Apprenticeship.

Direct Entry. A graduate from an accredited technical training school, Job Corps training program, Youth Build Program, or a participant in a military apprenticeship program, any of which training is specifically related to the occupation and incorporated in the Registered Apprenticeship standards. Also, fill in the name of the program.

Item 18. Wage Instructions:

- 18a. Pre-Apprentice hourly wage, sponsor enters the individual's hourly wage in the guarter prior to becoming an apprentice.
- 18b. Journeyworker's wage, sponsor enters wage per hour.
- 18c. Apprentice's entry hourly wage, (hourly dollar amount paid), sponsor enters this apprentice's entry hourly wage.
- 18d. Term, sponsor enters in each box the apprentice schedule of pay for each advancement period.
- 18e. Percent or dollar amount, sponsor marks one.

Note: 18b. If the employer is signatory to a collective bargaining agreement, the journeyworker's wage rate in the applicable collective bargaining agreement is identified. Apprenticeship program sponsors not covered by a collective bargaining agreement must identify a minimum journeyworker's hourly wage rate that will be the basis for the progressive wage schedule identified in item 18e. of this agreement.

18d. The employer agrees to pay the hourly wage rate identified in this section to the apprentice each period of the apprenticeship based on the successful completion of the on-the-job learning and the related instructions outlined in the Apprenticeship Standards. The period may be expressed in hours, months, or years.

18e. The wage rates are expressed either as a percent or in dollars and cents of the journeyworker's wage depending on the industry.

Example - 3 YEAR APPRENTICESHIP PROGRAM

| <u>Term</u> | Period 1 | Period 2 | Period 3 | Period 4 | Period 5 | Period 6 |
|------------------|-----------|-----------|-----------|-----------|-----------|-----------|
| hrs., mos., yrs. | 1000 hrs. |
| % | 55 | 60 | 65 | 70 | 80 | 90 |

Example - 4 YEAR APPRENTICESHIP PROGRAM

| <u>Term</u> | Period 1 | Period 2 | Period 3 | Period 4 | Period 5 | Period 6 | Period 7 | Period 8 |
|------------------|----------|----------|----------|----------|----------|----------|----------|----------|
| hrs., mos., yrs. | 6 mos. |
| % | 50 | 55 | 60 | 65 | 70 | 75 | 80 | 90 |

Item 21. Identifies the individual or entity responsible for receiving complaints (Code of Federal Regulations, CFR, Title 29 part 29.6(k)).

Item 25. Definition: The Registered Apprenticeship Partners Information Data System (RAPIDS), formerly known as the Registered Apprenticeship Information System (RAIS), encrypts the apprentice's social security number and generates a unique identification number to identify the apprentice. It replaces the social security number to protect the apprentice's privacy.

*The submission of your social security number is requested. The apprentice's social security number will only be used to verify the apprentice's periods of employment and wages for purposes of complying with the Program Assessment Rating Tool (2005) of the Office of Management and Budget related to common measures of the Federal job training and employment programs for measuring performance outcomes and for purposes of the Government Performance and Results Act. The Office of Apprenticeship needs the apprentice's social security number to match this number against the employers' wage records. Also, the apprentice's social security number will be used, if appropriate, for purposes of the Davis Bacon Act of 1931, as amended, U.S. Code Title 40, Sections 276a to 276a-7, and Title 29 CFR 5, to verify and certify to the U.S. Department of Labor, Employment Standards Administration, that you are a registered apprentice to ensure that the employer is complying with the geographic prevailing wage of your occupational classification. Failure to disclose your social security number on this form will not affect your right to be registered as an apprentice. Civil and criminal provisions of the Privacy Act apply to any unlawful disclosure of your social security number, which is prohibited.

The collection and maintenance of the data on ETA-671, Apprentice Registration – Section II Form, is authorized under the National Apprenticeship Act, 29 U.S.C. 50, and CFR 29 Part 29.1. The data is used for apprenticeship program statistical purposes and is maintained, pursuant to the Privacy Act of 1974 (5 U.S.C. 552a.), in a system of records entitled, DOL/ETA-4, Apprenticeship Information Management System (AIMS), which is now known as (RAPIDS) at the Office of Apprenticeship, U.S. Department of Labor. Data may be disclosed to a State Apprenticeship Council to determine an assessment of skill needs and program information, and in connection with federal litigation or when required by law.

Persons are not required to respond to this collection of information unless it displays a currently valid OMB control number. Public reporting burden for this collection of information is estimated to average five minutes per response, including the time for reviewing instructions, searching existing data sources, gathering and maintaining the data needed, and completing and reviewing the collection of information. The obligation to respond is required to obtain or retain benefits under 29 USC 50. Send comments regarding this burden estimate or any other aspect of this collection of information, including suggestions for reducing this burden, to the U.S. Department of Labor, Office of Apprenticeship, 200 Constitution Avenue, N.W., Room N-5311, Washington, D.C.. 20210. (Paperwork Reduction Project 1205-0223).



SPONSOR QUICK START GUIDE

The purpose of this RAPIDS Sponsor's Quick Start Guide is to enable the new user to Access the system and perform the basic actions of registering, canceling and completing apprentices. For a more extensive and in depth discussion of the capabilities of the RAPIDS system please consult the complete edition of the RAPIDS manual.

Table of Contents

| 1.1 | Accessing the RAPIDS System | page 3 |
|-----|-----------------------------|--------|
| 1.2 | Log-in | page 4 |
| 1.3 | Register Apprentice | page 6 |
| 1.4 | Complete Apprentice | page 8 |
| | Cancel Apprentice | |

1.1 Accessing RAPIDS Website

Note: Before beginning the training session, please set up your computer and be ready for the training.

To access RAPIDS:

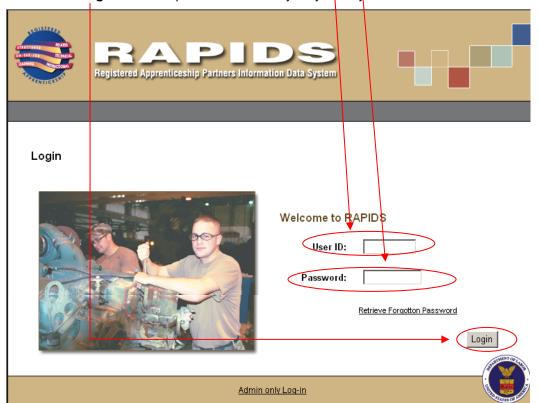
- 1. At your browser address box (Internet Explorer is the preferred browser), enter the following URL in the IE Address Box: https://www.rapids.doleta.gov
- 2. The "Security Warning Message" screen appears.
- Click Agree.
- 4. The RAPIDS login screen appears



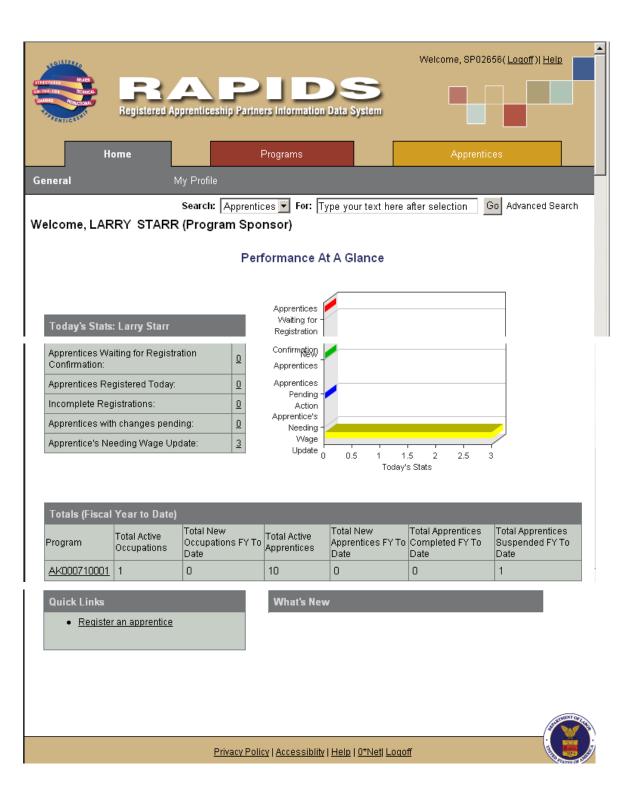
1.2 Log In

These next few steps will show a user how to log in to RAPIDS and prepare to work on the various functions necessary to register apprentices and programs. To log in, follow the steps below:

- 1. Enter the User ID that was assigned to you in the USER ID box.
- 2. Enter the password that was assigned to you in the Password box.
- 3. Click on the **Login** button or press the **Enter** key on your keyboard.

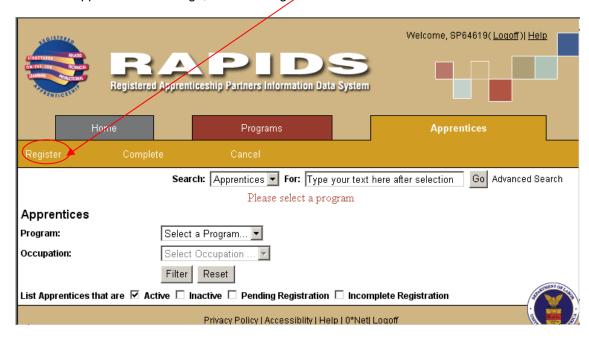


Result: The Home page will display, as shown below:



1.3 Register Apprentice

From the Apprentice Main Page, click the Register tab.



This function allows you to create a new apprentice record. The data elements of an apprentice record are organized into five sub-tabs:

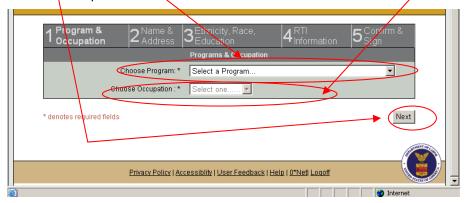
- Program & Occupation
- Name & Address Info
- Ethnicity, Race, Education
- RTI Info
- Confirm & Sign

To create a new apprentice record, follow the steps for each section below:

Note: Entry is required in all fields with an asterisk (*) beside the field name.

On the Program & Occupation Section

- Select a Program from the drop-down list.
- The system will display the occupation drop-down list. Select the occupation on the drop-down list.
- Click Next to proceed to Name & Address section.



Confirm & Sign Section

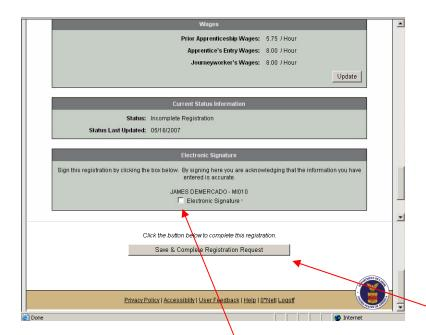
Continue entering registration data. In order to complete the process of registering an apprentice, you must confirm by attaching your electronic signature as shown on the next page. When you have completed the last page of data entry, you will be taken to the bottom of a page showing the information you entered, with the Confirm & Sign function at the bottom.

If you wish to change or correct any of the data you entered before confirming, click the **Update** button that corresponds to the

page you wish to correct. Apprentice Registration Last Name: SDFGV, First Name: SDV ID: AK07N003570 2 Name & 3 Ethnicity, Race, A-1 CONSTRUCTION Sponsor: 7483 CHEBOYGAN STREET ALANSON, MI 49706 Sponsor Program MI009990013 Trade/Occupation: CARPENTER Occupation Code: 0067 Ξ Term: 8000 Hours Probationary Period: 1000 Hours No Designee Information for this Project First Name: SDV Middle Name: SSN: Apprentice ID: AK07N003570 Address: SDFGV City: SDFGV Ξ Zip Code: 99999 Phone: E-mail: Date of Birth: 01/01/1981 Gender: Male Update Ethnic Group: Hispanic Race: Black Veteran Status: Non-Veteran Education Level: High School Graduate Related Training Instruction Provider: AMERICAN FIRE SPRINKLER ASSOC. Total Length of Instruction: 8000 Hours/ Year Are Wages Paid During Instruction? Wages not paid Hours Instruction Provided: During Non-Work Hours Term Length: 8000 Hours Probationary Period: 1000 Hours Credit for Previous Experience: 50 Hours Credit for Previous RTI: 50 Hours

Term Remaining: 7950 Hours

Date Apprenticeship Begins: 05/24/2007

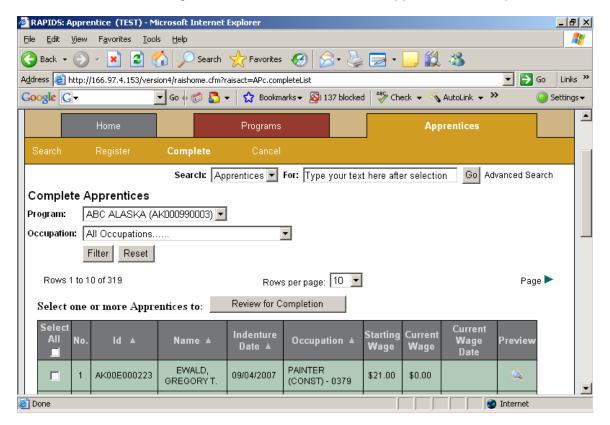


To complete the registration, **check** the **Electronic Signature box**, and then click the **Save & Complete Registration Request** button. You will be returned to the Apprentice List View page, with the new record added to the list.

Note: After the Apprentice Registration Request is complete, the ATR will review it. If it was approved, then the process is completed. If the ATR declines the Apprentice Registration, the Sponsor can review it on the List View and will have the option to re-submit it.

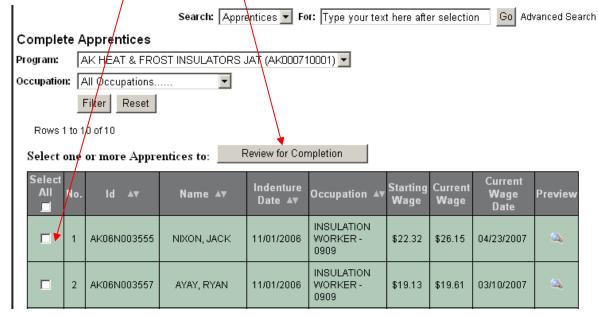
1.4 Complete Apprentice

This function allows you to modify one or more apprentice records to reflect the completion of his or her apprenticeship. To complete an apprenticeship, click the Apprentice tab, then click the Complete sub tab. Select a program and occupation (optional). You will see the table of all active apprentices for which you are responsible, with a preview icon for each one, and a "Select" column on the left containing check-boxes with which to select apprentices for completion.



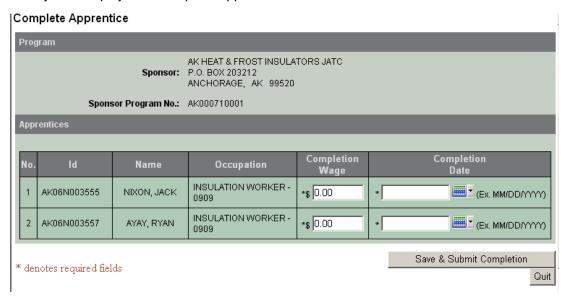
To complete apprentices:

- Check the box for each apprentice you wish to complete. To complete all of the apprentices in your list, click the Select All/box at the top of the column.
- 2. Click the Review for Completion button above the table. You will be shown a table of all of the apprentices you have selected for completion.



Appendix B - 12

Result: System displays the Complete Apprentice form



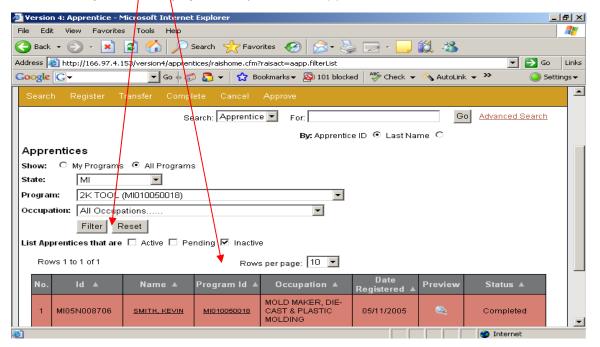
Note: Entry is required in *all* fields with an asterisk (*) beside the field name.

- 3. Enter the Completion Wage for each apprentice.
- 4. Enter the Completion Date for each apprentice, in MM/DD/YYYY format; or click the calendar icon to select a date.
- 5. Click Save & Submit Completion to save your request, or Quit to cancel the operation.

To verify the Completion Record:

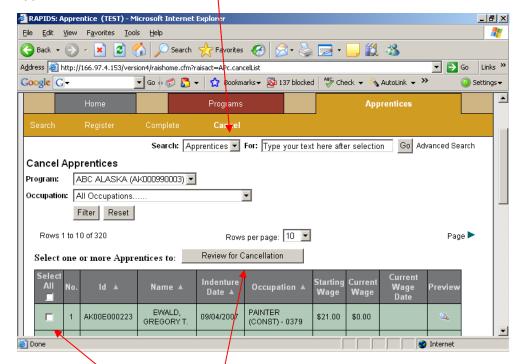
- 1. Click the Apprentice tab.
- 2. Select the Program name fro the drop down list.
- 3. Select the occupation from the drop down list (option)
- 4. Select the "Inactive" option.

Result: The system will display the completed record(s) on the list



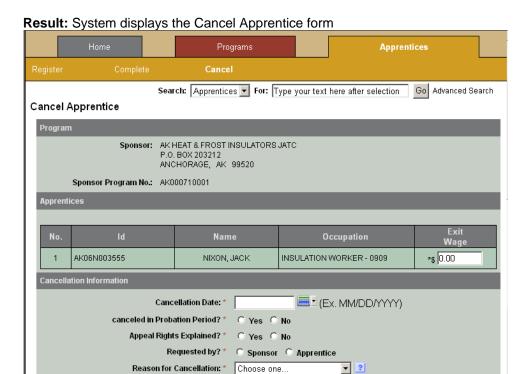
1.5 Cancel Apprentice

This function allows you to cancel an apprentice's participation in an apprenticeship program. To cancel an apprentice, click the Apprentice tab, then click the **Cancel** sub tab. Select a program and occupation (optional). You will see the list of all active apprentices for which you are responsible, and a "Select" column on the left containing check-boxes with which to select apprentices for cancellation.



To cancel apprentices:

- 1. Check the box for each apprentice you wish to cancel. To cancel all of the apprentices in your list, click the **Select All** box at the top of the column.
- 2. Click the **Review for Cancellation** button above the list. You will be shown a list of all of the apprentices you have selected for cancellation, showing the apprentice's information, and the information about his/her program and occupation.



Note: Entry is required in *all* fields with an asterisk (*) beside the field name.

* denotes required fields

3. Enter the Cancellation Date for each apprentice, in MM/DD/YYYY format; or click the calendar icon to select a date.

Submit Cancellation

Quit

- 4. Check whether the apprentice is being cancelled within his/her Probation Period.
- 5. Check whether the apprentice's Appeal Rights were explained.
- 6. Select the Reason for Cancellation from the drop-down list.
- 7. Click **Submit Cancellation** to complete the request for cancellation, or **Quit** to cancel the operation.